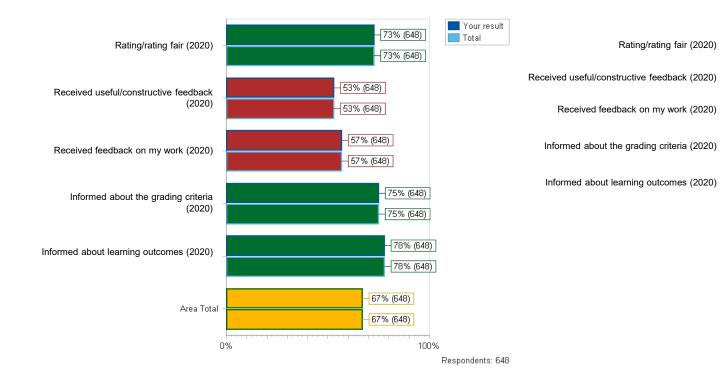


Sistaårsenkät 2020 Result ²⁰²⁰

Assessment and feedback





Rating/rating fair (2020)	I feel that the grading and assessment have been fair and based on my performance	70-100% = On the right track
Received useful/constructive feedback (2020)	I have received useful and constructive feedback on my work	60-69% = Room for improvement
Received feedback on my work (2020)	During the course I have received feedback on my work in the prescribed time	0-59% = Action needed
Informed about the grading criteria (2020)	I have been informed about the grading criteria for each examination	•
Informed about learning outcomes (2020)	I have been informed of the intended learning outcomes related to each course at the start of each course	

0% (648)

0% (648)

0% (648)

0% (648)

0% (648)

100%

Assessment and feedback

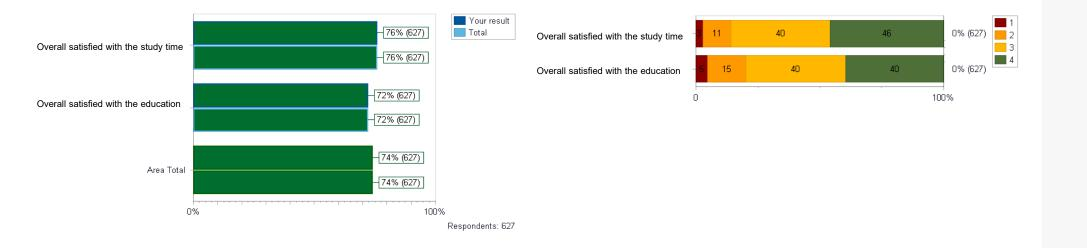


2019	2020	
-	73	-
-	53	-
-	57	-
-	75	-
-	78	-
	2019 - - - - -	- 53 - 57 - 75

Rating/rating fair (2020)	I feel that the grading and assessment have been fair and based on my performance
Received useful/constructive feedback (2020)	I have received useful and constructive feedback on my work
Received feedback on my work (2020)	During the course I have received feedback on my work in the prescribed time
Informed about the grading criteria (2020)	I have been informed about the grading criteria for each examination
Informed about learning outcomes (2020)	I have been informed of the intended learning outcomes related to each course at the start of each course

General satisfaction







60-69% = Room for improvement

0-59% = Action needed

Overall satisfied with the study time Overall satisfied with the education Overall I am satisfied with my study time at Halmstad University

I am overall satisfied with my education at Halmstad University

General satisfaction



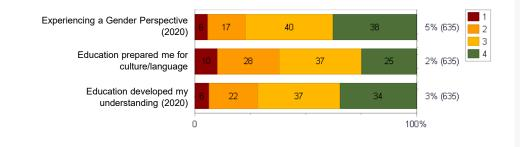
 2020

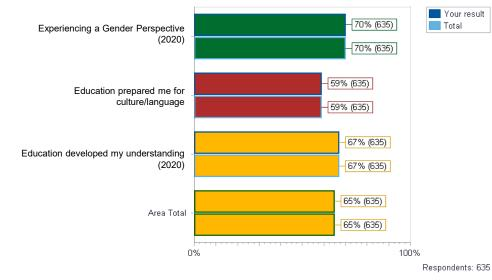
 Overall satisfied with the study time
 76
 0

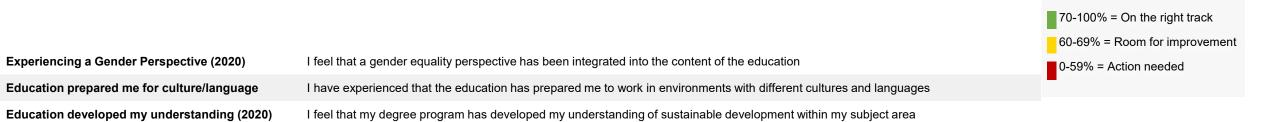
 Overall satisfied with the education
 72
 0

Overall satisfied with the study timeOverall I am satisfied with my study time at Halmstad UniversityOverall satisfied with the educationI am overall satisfied with my education at Halmstad University

Sustainable development and internationalization







Sustainable development and internationalization



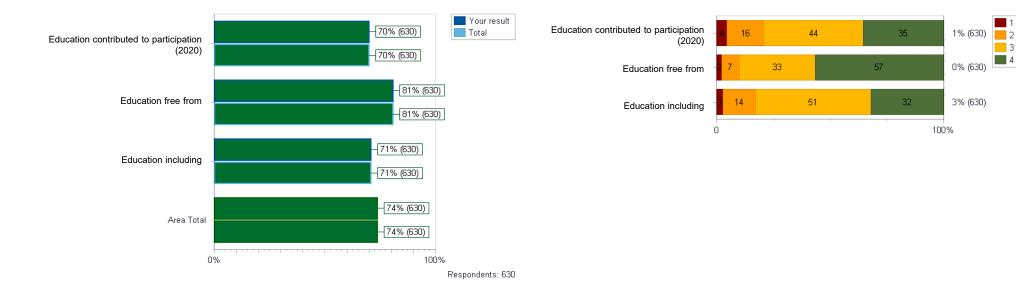
	2013	2020	
Experiencing a Gender Perspective (2020)	-	70	-
Education prepared me for culture/language	60	59	▽-1
Education developed my understanding (2020)	-	67	-

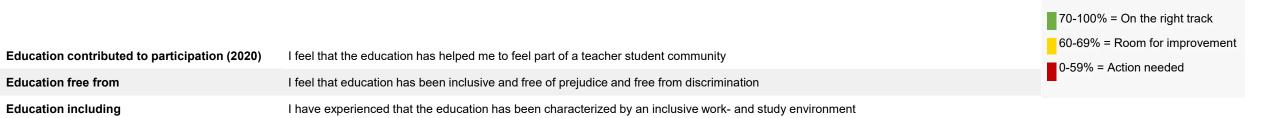
2040 2020

Experiencing a Gender Perspective (2020)	I feel that a gender equality perspective has been integrated into the content of the education
Education prepared me for culture/language	I have experienced that the education has prepared me to work in environments with different cultures and languages
Education developed my understanding (2020)	I feel that my degree program has developed my understanding of sustainable development within my subject area

Inclusion and participation







Inclusion and participation



	2019	2020	
Education contributed to participation (2020)	-	70	-
Education free from	77	81	△ 4
Education including	66	71	5

Education contributed to participation (2020)	I feel that the education has helped me to feel part of a teacher student community
Education free from	I feel that education has been inclusive and free of prejudice and free from discrimination
Education including	I have experienced that the education has been characterized by an inclusive work- and study environment

Learning resources

(2020)

(2020)

(2020)

Area Total

0%

69% (627)

69% (627)

100%

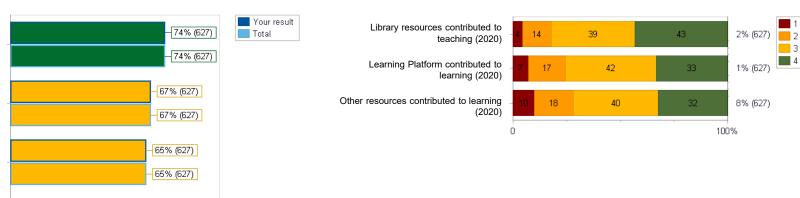
Respondents: 627

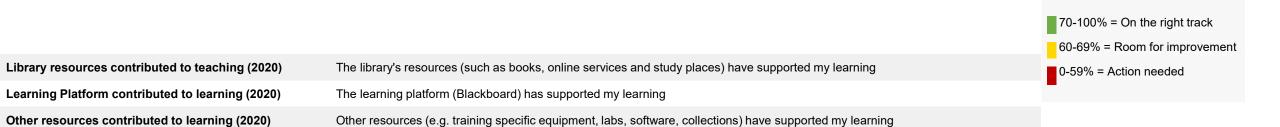
Library resources contributed to teaching

Learning Platform contributed to learning

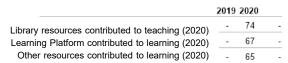
Other resources contributed to learning







Learning resources

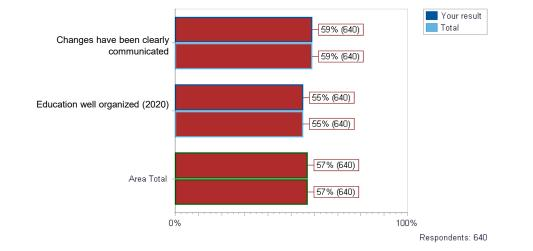


Library resources contributed to teaching (2020)	The library's resources (such as books, online services and study places) have supported my learning
Learning Platform contributed to learning (2020)	The learning platform (Blackboard) has supported my learning
Other resources contributed to learning (2020)	Other resources (e.g. training specific equipment, labs, software, collections) have supported my learning



Organisation and management







70-100% = On the right track

60-69% = Room for improvement

0-59% = Action needed

Changes have been clearly communicated

y communicated Any changes in the education or teaching have been clearly communicated

Education well organized (2020) The education has been well organized

Organisation and management

2019 2020

Changes have been clearly communicated 54 59 <u>55</u> Education well organized (2020) <u>55</u>

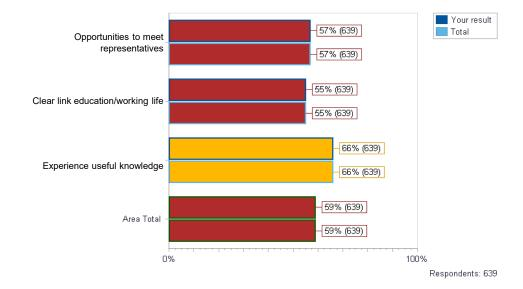
Changes have been clearly communicated Any changes in the education or teaching have been clearly communicated

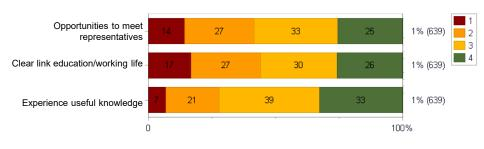
Education well organized (2020) The education has been well organized

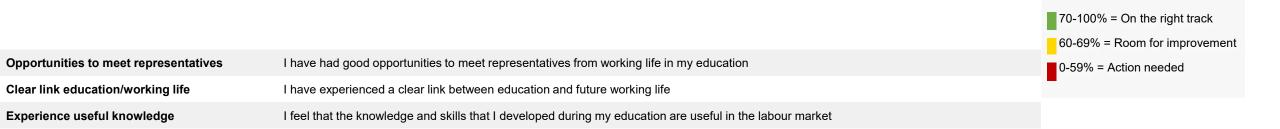


Collaboration with actors









Collaboration with actors

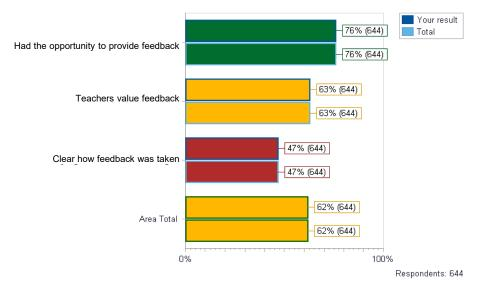


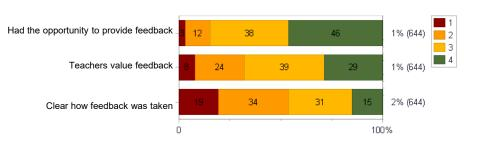
	2019	2020	
Opportunities to meet representatives	56	57	▲ 1
Clear link education/working life	56	55	▽-1
Experience useful knowledge	69	66	▽-3
Area Total	60	59	▽-1

Opportunities to meet representatives	I have had good opportunities to meet representatives from working life in my education
Clear link education/working life	I have experienced a clear link between education and future working life
Experience useful knowledge	I feel that the knowledge and skills that I developed during my education are useful in the labour market

Student influence







		70-100% = On the right track
		60-69% = Room for improvement
Had the opportunity to provide feedback	I have had the opportunity to give feedback on my education	0-59% = Action needed
Teachers value feedback	I feel that teachers value students feedback on education	-
Clear how feedback was taken	I feel that it is clear how students feedback on education is taken into	

Student influence

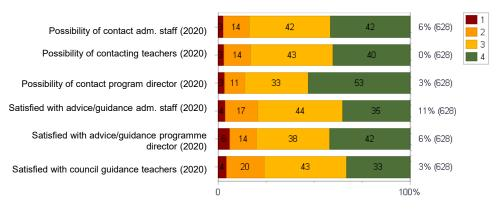


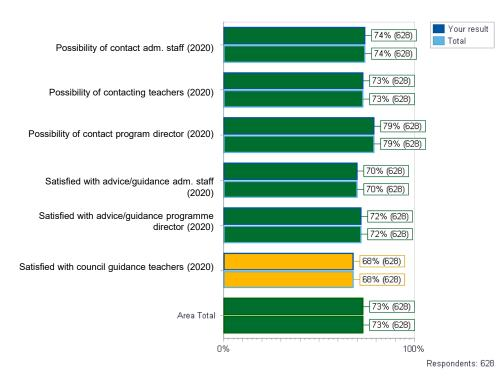
	2019 2020		
Had the opportunity to provide feedback	75	76	△ 1
Teachers value feedback	-	63	-
Clear how feedback was taken	47	47	0

Had the opportunity to provide feedback	I have had the opportunity to give feedback on my education
Teachers value feedback	I feel that teachers value students feedback on education
Clear how feedback was taken	I feel that it is clear how students feedback on education is taken into



Supporting resources





Possibility of contact adm. staff (2020)	I have had good opportunities to contact the administrative staff in questions concerning my education	
Possibility of contacting teachers (2020)	I have had good opportunities to contact teachers regarding questions about courses in my degree program	
Possibility of contact program director (2020)	I have had good opportunities to contact the program director in questions concerning my education	70-100% = On the right track
Satisfied with advice/guidance adm. staff (2020)	I am satisfied with the advice and guidance I have received from the administrative staff regarding my education	60-69% = Room for improvement
Satisfied with advice/guidance programme director (2020)	I am satisfied with the advice and guidance I have received from the program director regarding my education	0-59% = Action needed
Satisfied with council guidance teachers (2020)	I am satisfied with the advice and guidance I have received from the teachers regarding questions about courses in my degree program	

Supporting resources

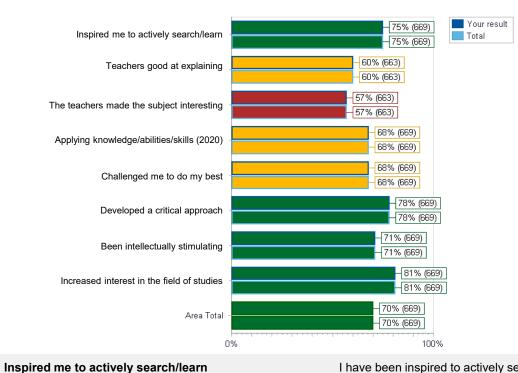


Possibility of contact adm. staff (2020)	-	74	-
Possibility of contacting teachers (2020)	-	73	-
Possibility of contact program director (2020)	-	79	-
Satisfied with advice/guidance adm. staff (2020)	-	70	-
Satisfied with advice/guidance programme director (2020)		72	-
Satisfied with council guidance teachers (2020)	-	68	-

Possibility of contact adm. staff (2020)	I have had good opportunities to contact the administrative staff in questions concerning my education
Possibility of contacting teachers (2020)	I have had good opportunities to contact teachers regarding questions about courses in my degree program
Possibility of contact program director (2020)	I have had good opportunities to contact the program director in questions concerning my education
Satisfied with advice/guidance adm. staff (2020)	I am satisfied with the advice and guidance I have received from the administrative staff regarding my education
Satisfied with advice/guidance programme director (2020)	I am satisfied with the advice and guidance I have received from the program director regarding my education
Satisfied with council guidance teachers (2020)	I am satisfied with the advice and guidance I have received from the teachers regarding questions about courses in my degree program

Teaching and learning





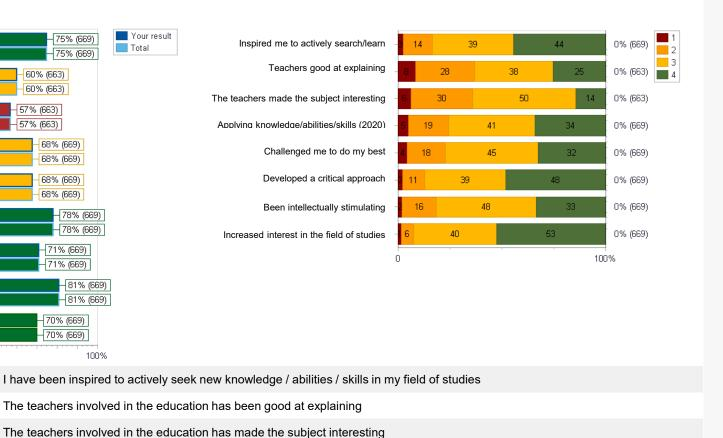
Teachers good at explaining

Challenged me to do my best

Developed a critical approach

The teachers made the subject interesting

Applying knowledge/abilities/skills (2020)



70-100% = On the right track

60-69% = Room for improvement

0-59% = Action needed

Been intellectually stimulating The education has been intellectually stimulating

Increased interest in the field of studies The education has increased my interest in my field of studies

The education has challenged me to do my best

The education has developed my ability to have a critical approach

The education has given me opportunities to practice what I have learned/the knowledge I have gained

Teaching and learning

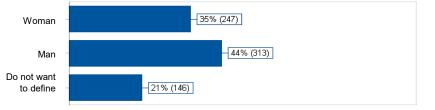


	2019	2020	
Inspired me to actively search/learn	75	75	0
Teachers important understand course content (2020)	-	60	-
The teachers made the subject interesting	56	57	▲ 1
Applying knowledge/abilities/skills (2020)	-	68	-
Challenged me to do my best	70	68	▽-2
Developed a critical approach	79	78	▽-1
Been intellectually stimulating	70	71	△ 1
Increased interest in the field of studies	79	81	△ 2

Inspired me to actively search/learn	I have been inspired to actively seek new knowledge / abilities / skills in my field of studies
Teachers important understand course content (2020)	The education has inspired me to actively seek and learn new knowledge/abilities/skills in the field
The teachers made the subject interesting	The teachers involved in the education has made the subject interesting
Applying knowledge/abilities/skills (2020)	The education has given me opportunities to practice what I have learned/the knowledge I have gained
Challenged me to do my best	The education has challenged me to do my best
Developed a critical approach	The education has developed my ability to have a critical approach
Been intellectually stimulating	The education has been intellectually stimulating
Increased interest in the field of studies	The education has increased my interest in my field of studies

Gender and age





Respondents: 706

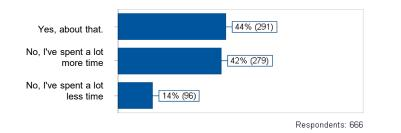


Respondents: 684

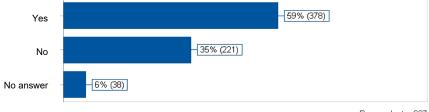
Other questions



During the education I have put down the expected * time of my studies. (* Expected time is estimated to be about 40hrs/week including lectures and tutorials.)



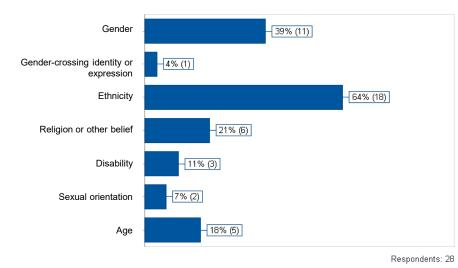
I have been offered internships, work place-based studies, placement training (VFU /VFS) or equivalent, during my education



Respondents: 637

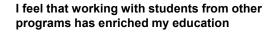
Other questions

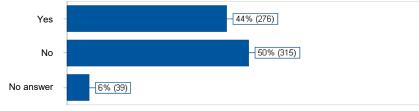
Which of the seven grounds for discrimination has decreased the possibilities for equal conditions and opportunities for examination and assessment?



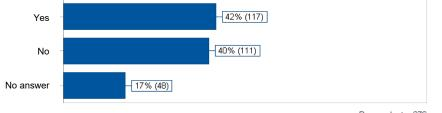
Other questions

I have had the opportunity to work with students from other programs as part of my education





Respondents: 630



Respondents: 276



Interpret the results



Indexes

70-100% = On the right track

60-69% = Room for improvement

0-59% = Action needed

Displays general limit values for approved index value, need for improvement and too low results.

4-degree scale

The questions are raised as positive claims. Respondents take a stand based on the answer options:

"1. Strongly disagree" to "4. Totally agree".



The "No answer" response option is not counted in the index.

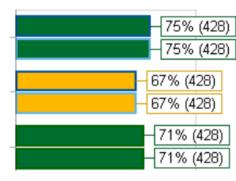
"No opinion" reply

The value in brackets shows the number of people who answered the question.



The percentage to the right of the spreading graph shows the number of people who responded "No answer."

Bars



The top bar shows your or filtered results. The lower bar shows the total value.

The color of the bar can be green, yellow or red depending on the index value the question/area have, see the explanation of the limit values.

The survey was conducted by Quicksearch

20 years of experience in feedback solutions



Headquarters: Quicksearch Halmstad Slottsmöllans företagscentrum 302 31 Halmstad Phone: 035-10 03 30 Quicksearch Stockholm Waterfront building Klarabergsviadukten 63 101 23 Stockholm Phone: 08-410 717 30



www.quicksearch.se